

Factoring Game

Players 2
Game can be adapted to play individually

Materials

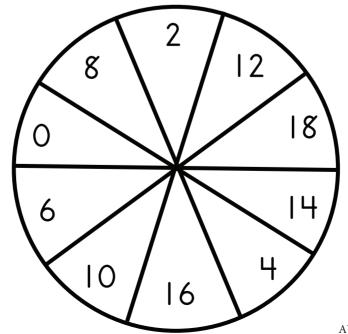
- Choose one Factoring game board (game board masters for factors 2-9 are provided)
- 13 colored counters for each player
- · Paper clip and pencil to use as a "spinner"

How to play

- 1. Player one spins to determine the product.
- 2. Player one states the division sentence and places a counter on the quotient. For example, the Factoring Game using the "Multiples of 3" spinner is being played and player one spins a 24. Player one then states 24 divided by 3 is 8 and places a counter on one 8 on the game board.
- 3. The next player spins, states the problem, and places a counter on the quotient.
- 4. Players take turns until one player has 3 counters in a row horizontally, vertically, or diagonally.

1	5	7	4	9
3	0	6	2	7
5	4	8	I	4
9	8	5	3	6
7	6	2	9	8

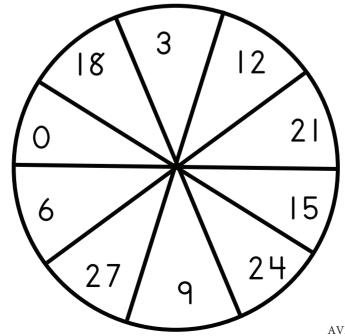
"Multiples of 2" Spinner





1	5	7	4	9
3	0	6	2	7
5	4	8		4
9	8	5	3	6
7	6	2	9	8

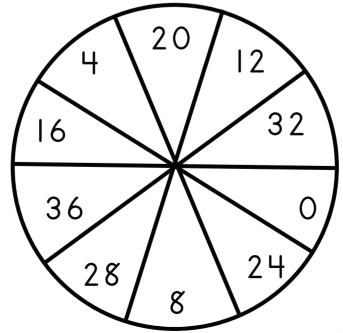
"Multiples of 3" Spinner





1	5	7	4	9
3	0	6	2	7
5	4	8	ı	4
9	8	5	3	6
7	6	2	9	8

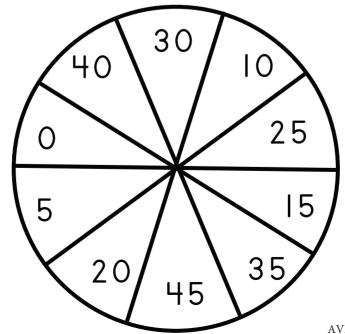
"Multiples of 4" Spinner





1	5	7	4	9
3	0	6	2	7
5	4	8		4
9	8	5	3	6
7	6	2	9	8

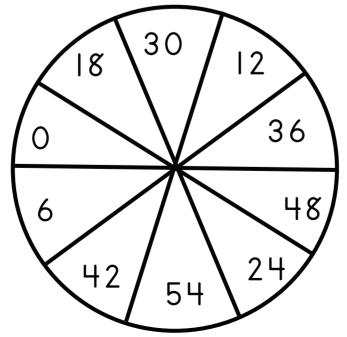
"Multiples of 5" Spinner





1	5	7	4	9
3	0	6	2	7
5	4	8	I	4
9	8	5	3	6
7	6	2	9	8

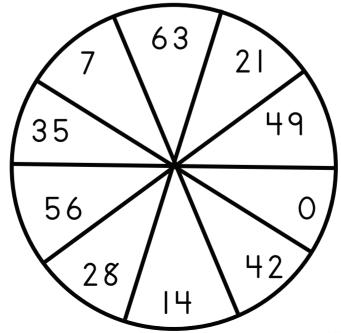
"Multiples of 6" Spinner





1	5	7	4	9
3	0	6	2	7
5	4	Math Recovery www.mat (RE) VERY.ORG		4
9	8	5	3	6
7	6	2	9	8

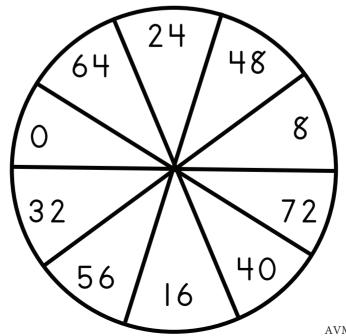
"Multiples of 7" Spinner





	5	7	4	9
3	0	6	2	7
5	4	8		4
9	8	5	3	6
7	6	2	9	8

"Multiples of 8" Spinner





1	5	7	4	9
3	0	6	2	7
5	4	8		4
9	8	5	3	6
7	6	2	9	8

"Multiples of 9" Spinner

